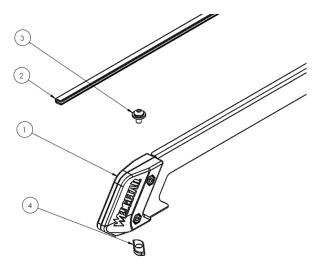


## **Accessory – Wedgetail Sides**

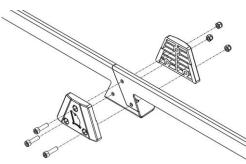
Congratulations on the purchase of your Wedgetail Roof Rack accessory.



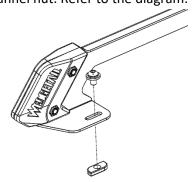
ITEM	PART NAME	QTY
NO.		
1.	Wedgetail Side	4
2.	Side Rubber (2.8m)	2
3.	M8X20 Stainless Sems Bolt	10
4.	M8 Channel Nut	10
5.	M8 X 30 S/S Bolt	6
6.	M8 Nyloc Nut	6
7.	Middle Cover	4

## Please follow these instructions to ensure correct fitment.

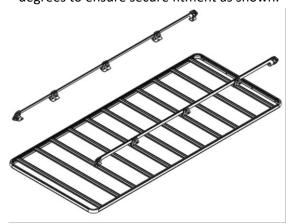
 Assemble the side rails supplied using M8 X 30 Bolt and Nut.



2. Loosely fasten the side rails using the M8 Bolts and channel nut. Refer to the diagram.



3. Fasten the Side Rails to the platform using M8 Stainless bolt and washers and channel nuts. Place the channel nuts in the cross bar and rotate 90 degrees to ensure secure fitment as shown.



Thank you for your purchase

**Wedgetail by Tradesman Roof Racks** 

Innovation through Inspiration